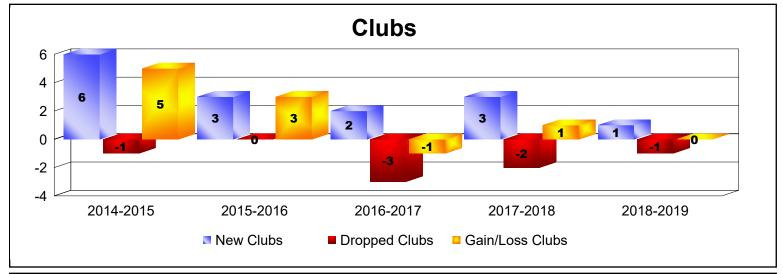
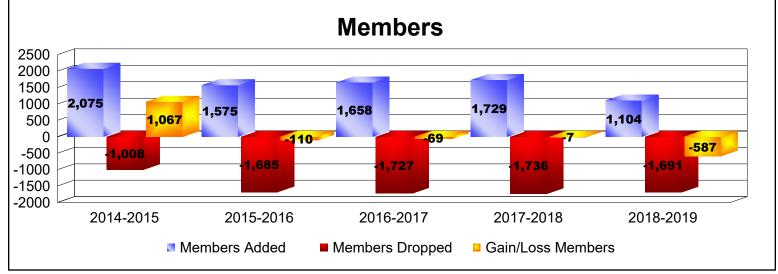
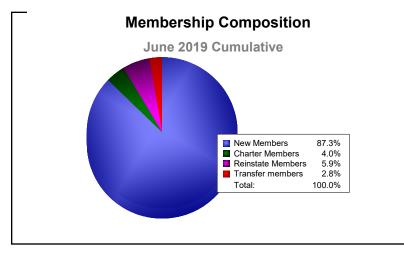
District 355 A

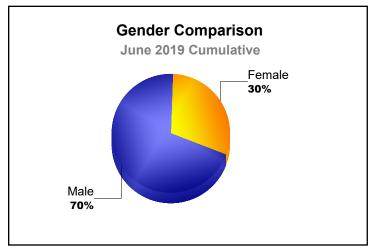
As of June 2019 Cumulative

Year	New Clubs	Dropped Clubs	Gain/ Loss Clubs	New Members	Charter Members	Reinstate Members	Transfer Members	Total Member Added	Total Members Dropped	Gain/ Loss Members
2014-2015	6	-1	5	1772	238	37	28	2075	-1008	1067
2015-2016	3	0	3	1373	135	46	21	1575	-1685	-110
2016-2017	2	-3	-1	1488	99	37	34	1658	-1727	-69
2017-2018	3	-2	1	1469	158	27	75	1729	-1736	-7
2018-2019	1	-1	0	964	44	65	31	1104	-1691	-587
Average	3	-1	2	1413	135	42	38	1628	-1569	59









MBR0065 Page 1 of 1 10/23/2019 1:29:21PM